# Puritan Report for Batch - 25-806 1WC FDNA Lot# 4469

Prepared by the University of Maine DNA Sequencing Facility/ Patty Singer, January 26, 2016

Swabs were received for testing on January 7, 2016.

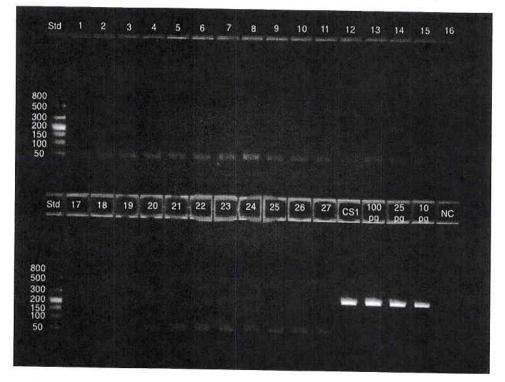
Testing Scheme

DNA Test:	80 Test Swabs [27 from Beginning (1-27), 26 from Middle (28-53) and 27 from End (54-80)]								
	3 Positive Control Cheek Swabs CS1, CS2 and CS3 (81-83)								
	3 Genomic DNA Control Reactions (84-86)								
	1 No DNA Control (87)								
DNase Test:	27 Test Swabs [9 Beg. (1-9), 9 Mid. (10-18) and 9 End (19-27)]								
	1 Positive Control								
	1 Negative Control								
RNase Test:	27 Test Swabs [9 Beg. (1-9), 9 Mid. (10-18) and 9 End (19-27)]								
	1 Positive Control								
	1 Negative Control								

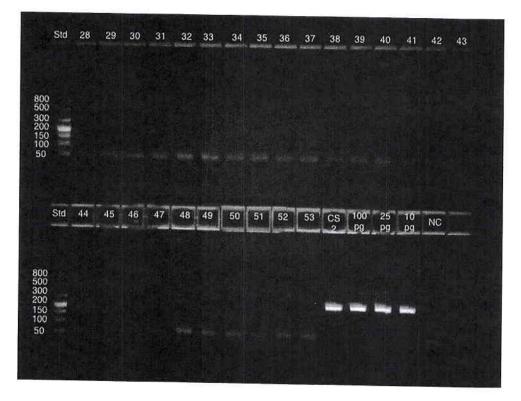
## **DNA Test**

DNA was extracted from swabs using the Qiagen QIAamp DNA Blood Mini Kit in conjunction with the Qiagen QIAcube automated DNA prep instrument. In addition to the 80 sample swabs, DNA was also isolated from three positive control cheek swabs. PCR amplifications were performed on the DNA preps to determine whether DNA is present on the sample swabs. In addition to the 83 DNA preps, amplifications were also done on three control genomic DNA amounts (100 pg, 25 pg and 10 pg) as well as a no DNA control for a total of 87 PCR amplifications. The primers used for the amplifications are the human DNA repeat region AluYb8 (225bp).

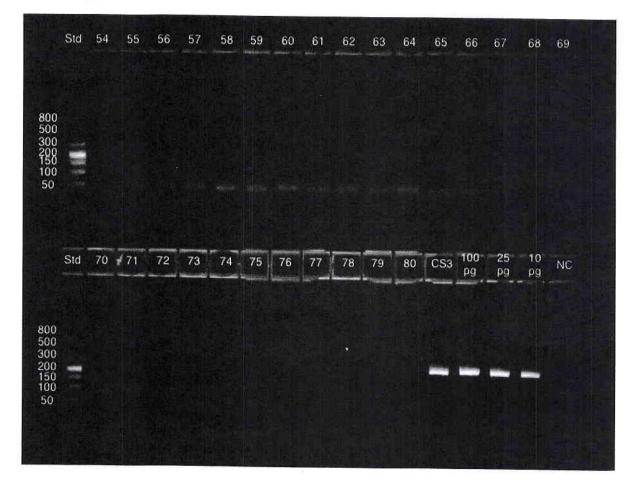
After amplification an aliquot of each reaction was run on 2.2% double tier Lonza flash gels. A DNA ladder was also loaded as a size standard. Beginning PCR Gel



Middle PCR Gel



### End PCR Gel



Based on the above results these swabs are considered to be DNA-free and PASS.

Signature and Date 1.11.16-1.19.16 PMP Representative nh

#### **DNase Test**

Twenty-seven sample swabs were tested for the presence of DNase activity. Two controls, one positive and one negative, were also tested. The swabs and controls were incubated with the 1 KB Plus DNA ladder added as the substrate. The controls contained no swabs; the positive control had the addition of DNaseI while the negative control did not. Aliquots of each reaction were run on a 2.2% double tier Lonza flash gel. If there is DNAse present on the swabs, then the 1 KB Plus DNA ladder from the test reactions should show degradation when compared to the negative control.

	Std	1	2	3	4	5	6		8	9	10	. 11	12	13	14	Neg.	Pos.
800 500 300 200 150 100 50		1 IIII I												111111:			
	Std		16	17	18	19	20	21	22	23	24	25	26	سويدين	Neg.	Pos.	
800 500 300 200 150 100 50	1111			11111										1111	1111		

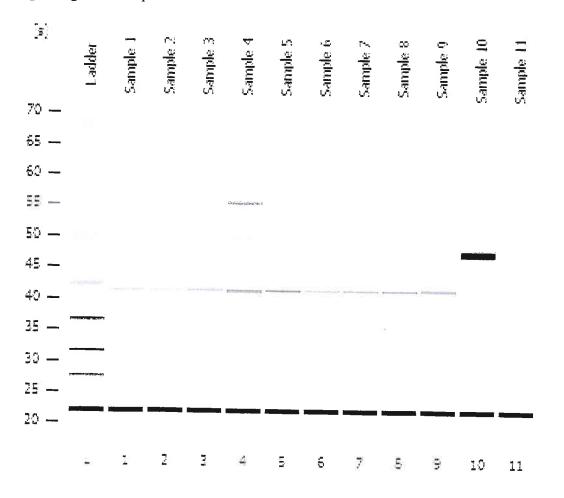
DNase Gel

The above results show that there is no degradation of the substrate DNA after incubation with the swabs. The swabs are considered to be DNase-free and PASS.

Signature and Date and US 1.22.16 hlu PMP Representative

### **RNase Test**

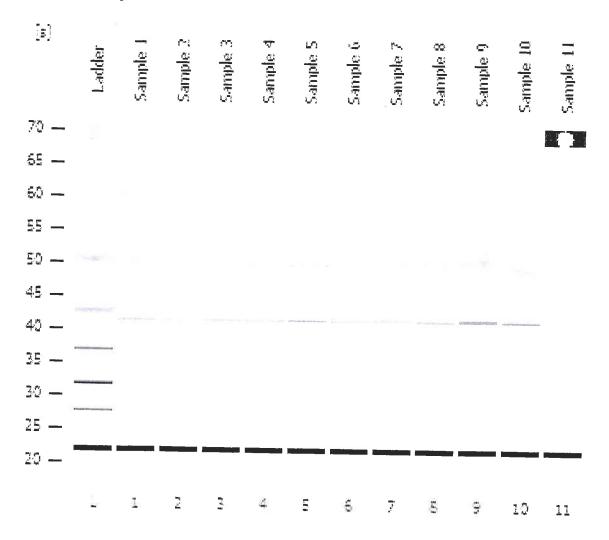
Twenty-seven swabs were tested for the presence of RNase activity. Two controls, one positive and one negative, were also tested. The swabs and controls were incubated with total RNA added as the substrate. The controls contained no swabs; the positive control had the addition of RNase A while the negative control did not. Aliquots of each reaction were run on the Agilent Bioanalyzer. If there is RNAse present on the swabs the ribosomal RNA bands should show degradation when compared to the negative control. One chip was run for each region tested, beginning, middle and end.



**Beginning Swab Chip** 

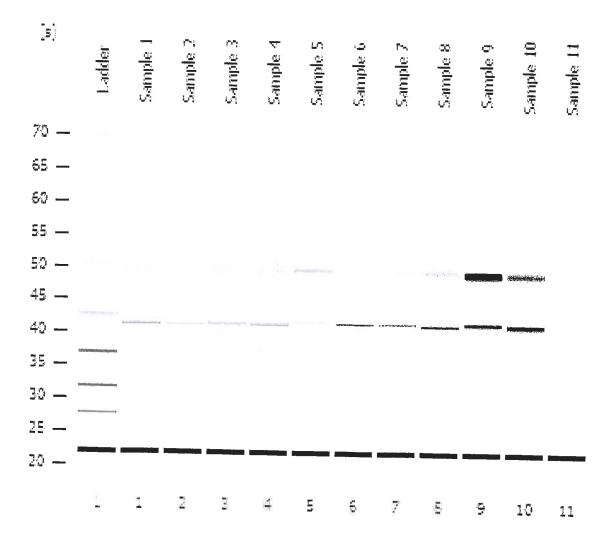
Samples 1-9 are the test swabs. Sample 10 is the negative control and sample 11 is the positive control. The negative control has an RNaseZAP spike that masks the actual RNA peaks.

Middle Swab Chip



Samples 1-9 are the test swabs. Sample 10 is the negative control and sample 11 is the positive control.

End Swab Chip



Samples 1-9 are the test swabs. Sample 10 is the negative control and sample 11 is the positive control.

The above results show that there is no degradation of the substrate RNA after incubation with the swabs. The swabs are considered to be RNase-free and PASS.

Van PV 1,26,16 Signature and Date 2/11/16 PMP Representative.